
Alpaca Keeping: Unveiling the Secrets of Raising Alpacas

The Allure of Alpaca Farming

In the tapestry of livestock farming, alpacas stand apart as captivating creatures, renowned for their luxurious fleece and gentle demeanor. Their origins trace back to the enigmatic Andes Mountains of South America, where they have been cherished for centuries by indigenous communities.

Raising alpacas offers a myriad of benefits. Their soft, hypoallergenic fleece is highly sought after in the textile industry, commanding a premium price. Additionally, alpacas are known for their low maintenance requirements, making them an ideal choice for both experienced and novice farmers.



Alpaca Keeping Raising Alpacas – Step by Step Guide Book... farming, care, diet, health and breeding

by Mother Bee Designs

🚖 🚖 🚖 🚖 4.3 out of 5	
Language	: English
File size	: 733 KB
Text-to-Speech	: Enabled
Screen Reader	: Supported
Enhanced typesetting : Enabled	
Print length	: 174 pages
Lending	: Enabled
Paperback	: 54 pages
Item Weight	: 4.6 ounces
Dimensions	: 6 x 0.14 x 9 inches
X-Ray for textbooks	: Enabled



Step 1: Selecting the Right Breed

The first step in alpaca keeping is selecting the appropriate breed for your needs. There are two main alpaca breeds recognized globally: the Huacaya and the Suri. Huacayas are characterized by their dense, fluffy fleece, while Suris are known for their silky, lustrous locks.

Consider the climate of your region when choosing a breed. Huacayas tend to be more adaptable to cold and wet conditions, while Suris prefer warmer and drier climates.

Step 2: Acquiring Alpacas

Once you have determined the breed you want, it's time to acquire your alpacas. Reputable breeders will provide a detailed history of their animals, including their health and genetic background.

When selecting individual alpacas, pay attention to their temperament, body condition, and fleece quality. Choose animals that are healthy, friendly, and have a consistent and lustrous fleece.

Step 3: Housing and Fencing

Alpacas require adequate shelter and fencing to thrive. Their housing should be spacious enough to allow them to move around comfortably and should provide protection from the elements.

Fencing should be sturdy enough to prevent predators from entering and should be high enough to prevent alpacas from jumping over. Consider the

layout of your property and the number of alpacas you plan to keep when designing your housing and fencing system.

Step 4: Feeding and Nutrition

Alpacas are herbivores and their diet primarily consists of hay, grass, and grain. High-quality hay is essential for maintaining their health and providing essential nutrients.

Grazing is also beneficial for alpacas, allowing them to express their natural foraging instincts and supplement their diet with fresh vegetation. Grain should be fed in moderation and should be specifically formulated for alpacas.

Step 5: Health and Care

Regular veterinary checkups are crucial for maintaining the health of your alpacas. Vaccinations, deworming, and parasite control are essential preventive measures.

Observe your alpacas daily for any signs of illness, such as changes in behavior, appetite, or physical appearance. Early detection and treatment can significantly improve the chances of a successful recovery.

Step 6: Shearing and Fiber Processing

One of the most important aspects of alpaca keeping is shearing. Alpacas are shorn annually to harvest their fleece. The fleece can be processed into yarn, which can be used to create a variety of high-quality products, including clothing, blankets, and accessories.

Proper shearing techniques are essential to ensure the health of the alpaca and the quality of the fleece. It is recommended to hire an experienced shearer or attend a shearing workshop to learn the proper techniques.

Step 7: Breeding and Management


Breeding alpacas can be a rewarding experience and can help you improve the quality of your herd. Selecting breeding stock based on desirable traits, such as fleece quality, temperament, and conformation, is crucial.

Alpaca pregnancies typically last around 11 months, and females typically give birth to a single cria (baby alpaca). Proper nutrition and care during pregnancy and after birth are essential for the health of both the mother and the cria.


Alpaca keeping is a multifaceted endeavor that requires a comprehensive understanding of their needs and care. By following the steps outlined in this guide, you can successfully raise a thriving herd of these captivating creatures and reap the rewards of their luxurious fleece and gentle companionship.

Remember, the journey of alpaca farming is an ongoing one, filled with both challenges and triumphs. With patience, dedication, and a deep appreciation for these remarkable animals, you can create a sustainable and rewarding alpaca enterprise that will enrich your life for years to come.









Alpaca Keeping Raising Alpacas – Step by Step Guide Book... farming, care, diet, health and breeding

by Mother Bee Designs

****	4.3 out of 5
Language	: English
File size	: 733 KB
Text-to-Speech	: Enabled
Screen Reader	: Supported
Enhanced typese	etting: Enabled

: 174 pages
: Enabled
: 54 pages
: 4.6 ounces
: 6 x 0.14 x 9 inches
: Enabled





Journey into the Verdant Realm of "Plants vs. Zombies: Timepocalypse" by Paul Tobin

Immerse Yourself in an Epic Battle for Survival Prepare yourself for an exhilarating adventure as you delve into the pages of "Plants vs. Zombies: Timepocalypse," a...



Unveiling the Allure of Modish Crochet Hats Annie Crochet: A Journey into the Realm of Style and Creativity

In the realm of fashion and creativity, the art of crocheting unravels a world of endless possibilities. Among the captivating creations that emerge from the...